Microsoft Office

How do I sign up for Microsoft Office

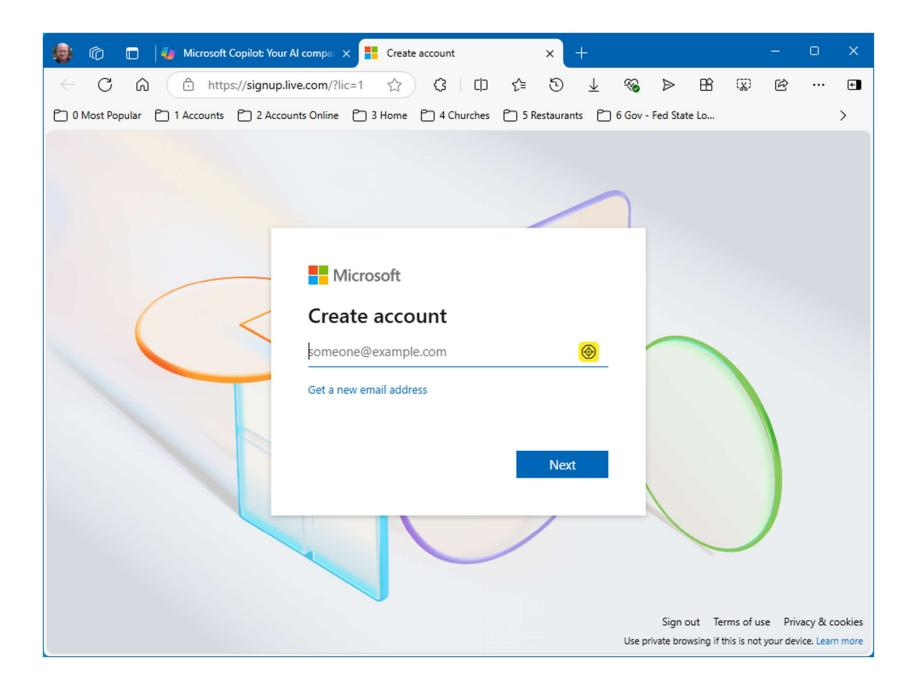
To sign up for Microsoft Office, you can create a Microsoft account and access Office apps online for free. Here's how:

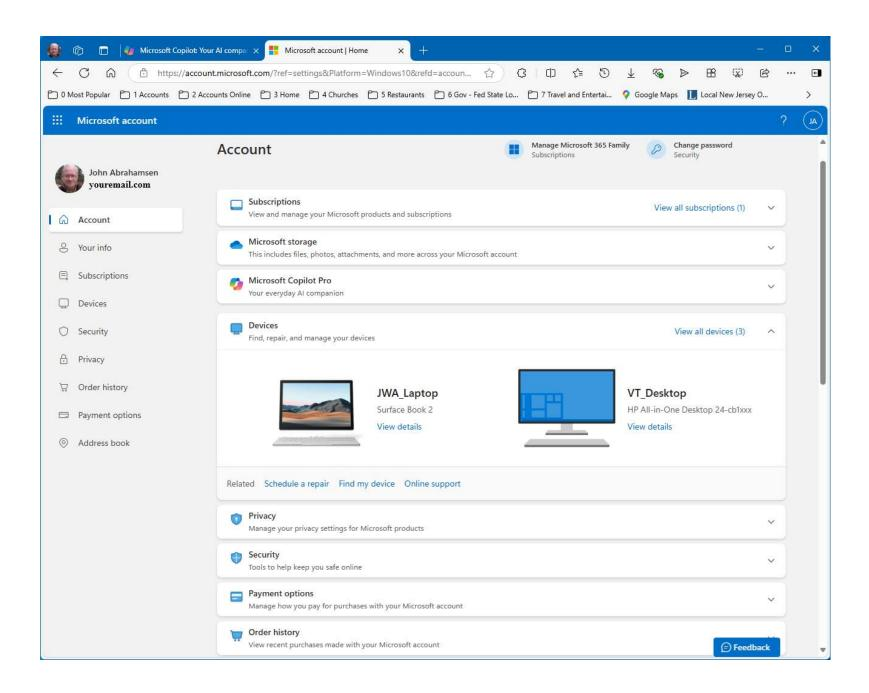
- 1. Visit the Microsoft account sign-up page.
- Follow the instructions to create an account using your email address, phone number, or Skype ID.
- Once your account is set up, you can access free online versions of Office apps like Word, Excel, and PowerPoint here.

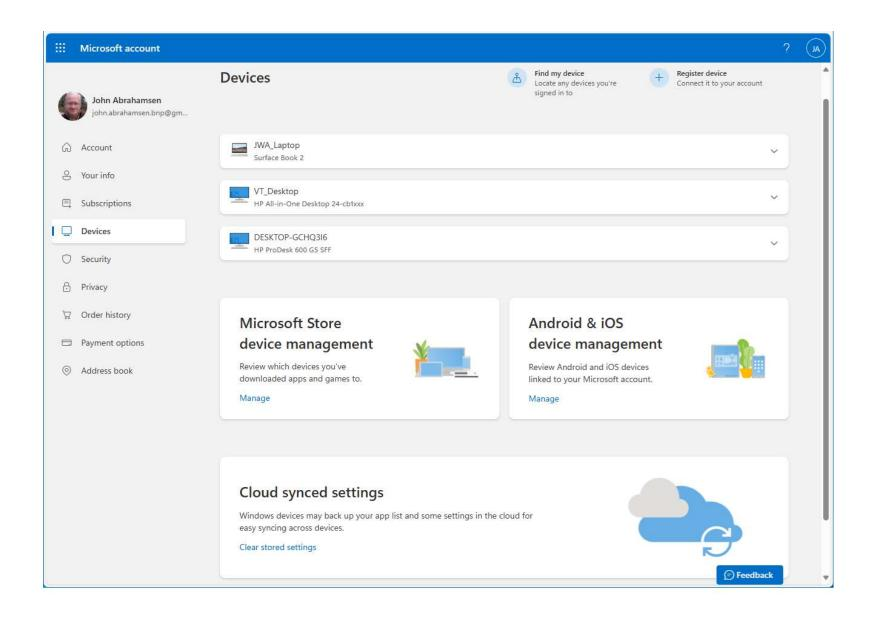
If you're interested in premium features, you can explore Microsoft 365 plans and pricing on the same site. Let me know if you need help with anything else! What are the benefits of a Microsoft 365 subscription?

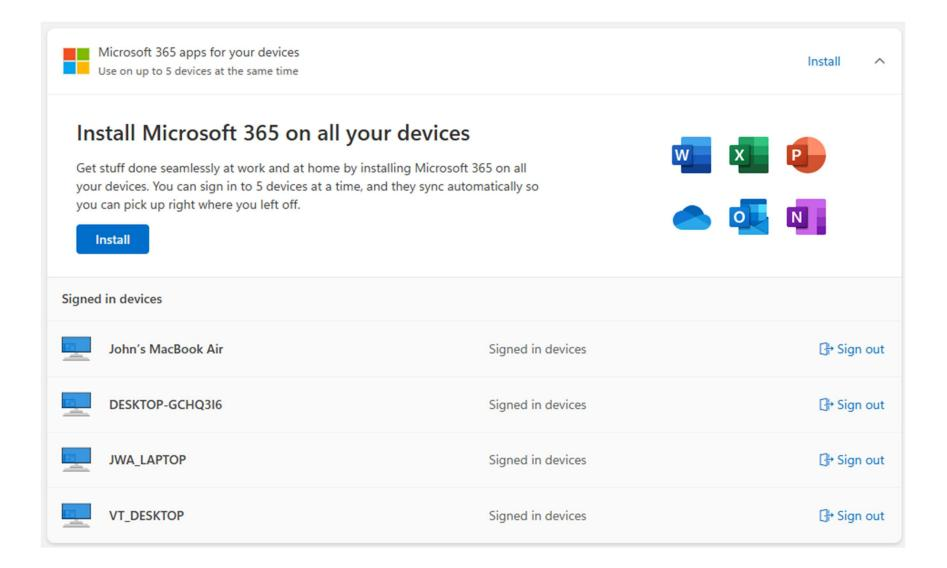
A Microsoft 365 subscription offers a wide range of benefits tailored to productivity, collaboration, and security. Here's a quick summary of what you get:

- Access to Premium Office Apps: Enjoy advanced versions of Word, Excel, PowerPoint, Outlook, and more, with exclusive features and tools.
- Cloud Storage: Get 1 TB of OneDrive storage per user, allowing you to store, share, and access your files from anywhere.
- Multi-Device Access: Install Office apps on up to five devices per user, including PCs, Macs, tablets, and smartphones.
- Collaboration Tools: Work with others in real-time using advanced collaboration features in apps like Word, Excel, and Teams.
- Regular Updates: Receive ongoing updates with the latest features, tools, and security improvements.
- 6. Extra Features: Unlock additional perks like AI-powered tools (e.g., Designer in PowerPoint), premium templates, and advanced data analysis tools in Excel.
- Security and Peace of Mind: Benefit from enterprise-grade security with ransomware detection and recovery options.
- 8. **Multiple Users**: With family plans, you can share your subscription with up to 5 other people, each getting their own apps, storage, and benefits.









Why don't I see access in the list of apps to install for Office 365

Microsoft Access is available only on Windows PCs and is not included in the Mac or mobile versions of Microsoft 365. If you're using a Mac or a mobile device, that's likely why you don't see it in the list of apps to install.

If you're on a Windows PC and still don't see Access, it might be because your specific Microsoft 365 plan doesn't include it. Access is typically available in the Microsoft 365 Business Standard, Microsoft 365 Apps for Enterprise, and Microsoft 365 Personal or Family plans.

To see the list of apps included in your subscription on a specific device open one like WORD.

Then in the menu click > File > Account which produces the following:

🛛 Document1 - Wo	ord	
©	Account	Î
ሰ Home	User Information	Product Information
🗅 New	John Abrahamsen john abrahamsen@gmail.com	Microsoft
🗁 Open	<u>Sign out</u> Switch account	Subscription Product for john abrahamsen@gmail.com
Info	Account Privacy	Microsoft 365
Save	Manage Settings	This product contains
Save As	Office Background:	Manage Account Switch License Update License
Save as Adobe PDF	Office Theme:	Microsoft 365 and Office Updates Updates are automatically downloaded and installed.
Print	Connected Services:	Update Options ~
Share Share as Adobe PDF link	 OneDrive - Personal To connect to OneDrive - Personal, you'll need your user name and password. Connect Remove service 	Get Add-ins Get Add-ins Get Add-ins
Export Transform	 OneDrive - Personal john.abrahamsen.bnp@gmail.com Add a service ~ 	Microsoft 365 Insider Join the Microsoft 365 Insider program and get early access to new releases of Microsoft 365 apps.
Close		About Word Learn more about Word, Support, Product ID, and Copyright information. Version 2502 (Build 18526.20168 Click-to-Run) Current Channel
Account Options	$\langle \neg$	What's New See the most recently installed updates.









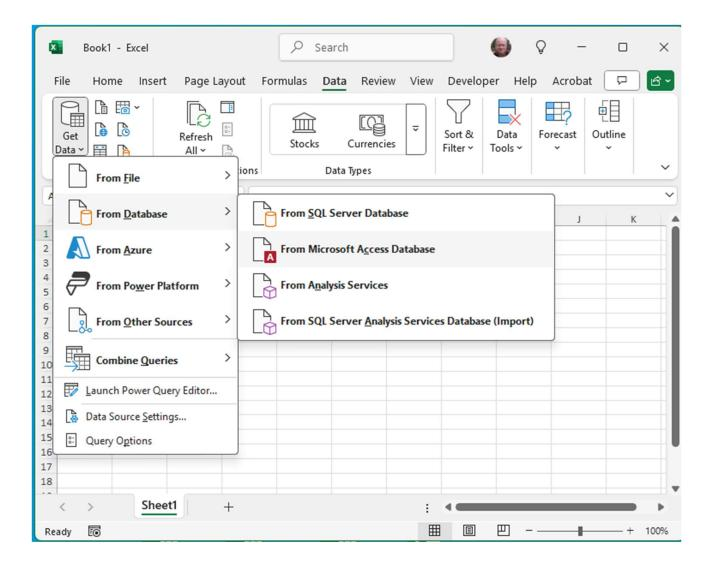


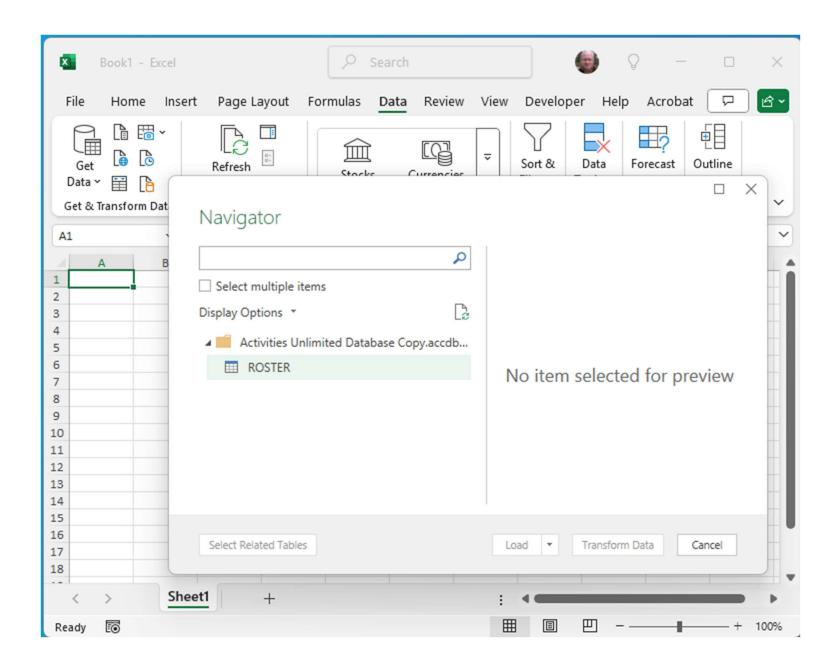






Microsoft Office apps are designed to work seamlessly together. An example would be using Access Database data in Excel. Here is an example. In Excel menu item > Data > Get Data > From Database > From Microsoft Access Database





×		Book1 - I	Excel		٩	Search				6	Q	_		×
F	ile	Home	Insert P	age Layout	Formulas [Data Revie	w	View	Develo	per Help	Acrobat	Table	Design	d ,
(] 🔜 R	ummarize with emove Duplica onvert to Rang Too	tes e	Slicer	*	Ref	resh v ble Data	Table Style Options ~				~
A	1		~ :	$\times \checkmark f_x \sim$										~
1	MEM		B Active ▼	C LastName	D ▼ FirstNam	e 💌 Spouse	-	Q	ueries (& Connecti	ons		``	/ X
2		982		Dalal	Sarosh Robert	Cather	-	0	ueries	Connections				
3		983 985		Feneran Olejarz	Richard	Sally A Rose		-	actics	connections				
5		986		Angus	Jim	Sue		1	query					
6		987	FALSE	Matchett	Mike	Janet								
7		988	1	Vander Eemj	William	Marcia		E	ROST					Lċ
8		989		Bard	Stewart				890 ro	ws loaded.				
9		990	TRUE	Weg	Stuart	Elaine	1	10						
10		677	TRUE	Glick	Barry	Erika								
11		678	TRUE	Voorhis	Grandon	Kathle								
12		679	TRUE	Altomare	Frank	Donna								
13	-	680	TRUE	Conforti	John	Leslie								
14		1055	TRUE	Vitenson	Jack	Lois								
15		682		David	Ted	Diane								
16		827	FALSE	Bernstein	Peter	Karen								
17		683		Cruz	Abraham									
18		684	TRUE	Kondrat	Mike	Virgini	•							
	<	`	ROSTE	+										
		>		T		Þ								
Re	ady	ĒŌ							Ħ] –	-	+	100%

on an Apple MACBook Air how can I identify which Microsoft Office apps are installed

To identify which Microsoft Office apps are installed on your MacBook Air, follow these steps:

- 1. Open Finder: Click on the Finder icon in your Dock.
- Go to Applications: In the Finder sidebar, select "Applications." This will display all the apps installed on your Mac.
- 3. Look for Microsoft Office Apps: Scroll through the list to find apps like Microsoft Word, Excel, PowerPoint, Outlook, or OneNote. They should appear here if installed.

If you want to check the version of a specific app:

- 1. Open the app (e.g., Microsoft Word).
- 2. Click on the app name in the top-left menu (e.g., "Word").
- 3. Select "About [App Name]" to view the version and license details.

Ś.	Finder	File	Edit	View	Go	Window	Help
----	--------	------	------	------	----	--------	------

.

worites	Name	A D	ate Modified	Size	Kind
AirDrop		205-111876 G		1.1535	1 Shine
Deserts	App Store		/lar 21, 2024 at 2:13 A		Application
Recents	Automator		/ar 21, 2024 at 2:13 A		Application
Applications	Books		/lar 21, 2024 at 2:13 A		Application
Downloads	Calculator		/ar 21, 2024 at 2:13 A		Application
Downloads	📅 Calendar		/lar 21, 2024 at 2:13 A		Application
loud	Chess		/lar 21, 2024 at 2:13 A		Application
Cloud Drive	Clock		/lar 21, 2024 at 2:13 A		Application
	Contacts		/lar 21, 2024 at 2:13 A		Application
Documents	Dictionary	N	/lar 21, 2024 at 2:13 A		Application
Desktop	FaceTime	N	/ar 21, 2024 at 2:13 A	M 15.1 MB	Application
	Find My	N	/lar 21, 2024 at 2:13 A	M 34.2 MB	Application
🖞 Shared	Font Book	N	/ar 21, 2024 at 2:13 A	M 11.4 MB	Application
	🔗 Freeform	N	/lar 21, 2024 at 2:13 A	M 59.9 MB	Application
lgs	Google Chrome	N	/lay 10, 2024 at 12:48	PM 1.23 GB	Application
Red	🚨 Home	N	/lar 21, 2024 at 2:13 A	M 11.1 MB	Application
Orange	🔚 Image Capture	N	/lar 21, 2024 at 2:13 A	M 3.1 MB	Application
	🖈 iMovie	F	eb 15, 2024 at 9:07 A	M 4.05 GB	Application
Yellow	IP Scanner	F	eb 15, 2024 at 9:00 A	M 30.8 MB	Application
Green	🛗 Keynote	F	eb 15, 2024 at 9:02 A	M 726.8 MB	Application
Blue	Haunchpad	N	/ar 21, 2024 at 2:13 A	M 677 KB	Application
Biue	🔲 Mail	N	/lar 21, 2024 at 2:13 A	M 27.4 MB	Application
Purple	🚵 Maps	N	/ar 21, 2024 at 2:13 A	M 71.3 MB	Application
Gray	Messages	N	/lar 21, 2024 at 2:13 A	M 5.5 MB	Application
e oray	Microsoft Defender	C	Oct 16, 2024 at 1:49 P	M 7.7 MB	Application
D All Tags	C Microsoft Edge	A 0	Oct 24, 2024 at 4:50 /	M 1.76 GB	Application
	Microsoft Excel		Nov 23, 2024 at 9:481	PM 2.17 GB	Application
	Microsoft OneNote	N	Nov 23, 2024 at 4:10 F	M 1.22 GB	Application
	Microsoft Outlook	D	Dec 10, 2024 at 11:38	AM 2.51 GB	Application
	Microsoft PowerPoint		Dec 10, 2024 at 9:35 A		Application
	Microsoft Teams classic		Oct 30, 2023 at 7:28 A		Application
	Microsoft Word		Dec 10, 2024 at 2:08 F		Application
	Review		/ar 21, 2024 at 2:13 A		Application
		1			

.